

Investor Presentation (June 2018)



Company Highlights 2017/18

Borie Field Acquisition	 Purchased for US\$0.9M with Proved Developed Producing (PDP) PV10 valuation of US\$2.224M ¹
	 Two new wells to drill (Proved Undeveloped (PUD) net reserves of 92 MBO per well with a PV10 value of US\$1.3M per well¹
	Identified a potential Niobrara resource play within leases
	Implemented secondary recovery
Silvertip Recompletions	• 162% ROI from 15 shallow gas wellbores recompleted since Q4-2016
	 Identified a number of additional PDNP gas recompletions
Debt Paid Down	• Total debt was reduced by US\$1.4M in 2017
	• Loan facilities were renewed with risk premium of o.5% over Prime Rate (all up cost interest rate of 5.25% as at 30-Apr-2018)
Financial Results	• The Group recorded a positive 2017 net profit after tax of US\$583k
	 The Group recorded its 7th successive positive EBITDA result in 2017
	 Q1-2018 positive cash flow of US\$83k after all payments (including debt servicing)



Management & Board

John Whisler

Managing Director B.Sc. Eng/Psychology



More than 25 years experience in the U.S. oil and gas industry with a broad range of skills including drilling and completions engineering, exploration and field development, strategic business planning, and A&D knowledge. Extensive hands on field experience prior to becoming VP of Operations at Petrogulf (2001-2008) and CEO of Delek Energy (2008-2011).

Simon Adams

CFO & Company Secretary B. Bus, M. Acc



More than 25 years experience in ASX Listed companies including Eon NRG Ltd since 2012. Broad range of experience in finance, tax and compliance as well as skills in analytics, business development and M&A. Exposure to energy (oil and gas and hybrid technology), minerals, agribusiness and property industries.

Mark Stowell

Non-Exec Chairman B.Bus C.A.



Has a chartered accountant and corporate finance background and has been involved in public company management for over 20 years including significant experience in the natural resources and energy sectors. Founder and director of Incremental Petroleum, an oil production company in Turkey.

Gerry McGann

Non-Exec Technical Director B.Sc. (Hons)



Over 40 years experience in the upstream oil and gas industry as a petroleum geologist. With Occidental Petroleum, he increased production in Oman from 32K to 52K BOPD in 3 years. He was a founder and Managing Director of Incremental Petroleum, where he oversaw the doubling of company production in Turkey.

Matt McCann

Non-Exec Director
Juris Doctor



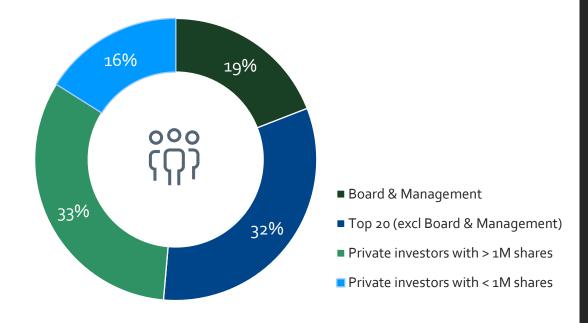
More than 20 years of experience in the legal and energy sectors. He was Senior VP at Sandridge Energy (2005-2007) and CEO of Transatlantic Petroleum (2009-2011). He transformed Transatlantic from a junior explorer to a significant international producer in 2 years.



Corporate overview

EBITDAX 1	A\$ 1.24M
Positive cash flow (Q1-18)2	A\$ 0.11M
Share Price (15-Jun-18)	A\$ 0.009
Market Capitalization	A\$ 3.7M
Bank Debt ³	A\$ 8.3M
Cash	A\$ 1.4M
Enterprise Value (EV)	A\$10.6M
1P Reserves (BOE) (31-Dec-2017)	1,667,000
PV10 Estimate of PDP Reserves value 4	A\$ 25.15M
No. of shares on issue	400.1M
No. of listed options on issue (2 cents/expiring 11-Nov-19)	197.9M

Shareholder distribution



- 1. Financial year ending 31 December 2017 (US\$0.946 million converted at average USD:AUD rate in 2017 US\$0.7629 : AU\$1.00)
- 2. Cash flow for Q1-18 was US\$83K
- 3. Loan denominated in US\$, interest at Prime Rate + 0.5% (currently 5.25%)
- 4. Net reserve valuations based on forward production estimates using forward strip prices for oil (Weighted average US\$53/bbl) and gas (Weighted average 3.00/Mcf) at the reporting dates with a discount on future net cash flow (after oil deduct, production tax and operating costs) of 10% (USD valuations converted to AUD at spot rates)



Investment Drivers

Value Creation	 Powder River Basin (PRB) prospects leading to drilling program with the potential to deliver 2.22 ROI¹ Targeting high impact conventional oil wells, strong economics, supported geology and rejuvenation of proven plays Diversification into battery mineral exploration – pursuing low cost, high impact prospects (land acquisition phase)
Near Term Growth	 Generating exploration prospects with >1MMBO potential (Powder River Basin – Muddy/Minnelusa) Management has proven experience of implementing exploration programs through successful drilling in multiple US Basins, including Minnelusa wells in PRB
Delivering Value Accretion	 Focus on building land holdings with development potential, certifying reserves and resources and creating a robust well drilling program Implement full scale development of Eon's discoveries



High Return Prospects Identified: Powder River Basin

Minnelusa and Muddy

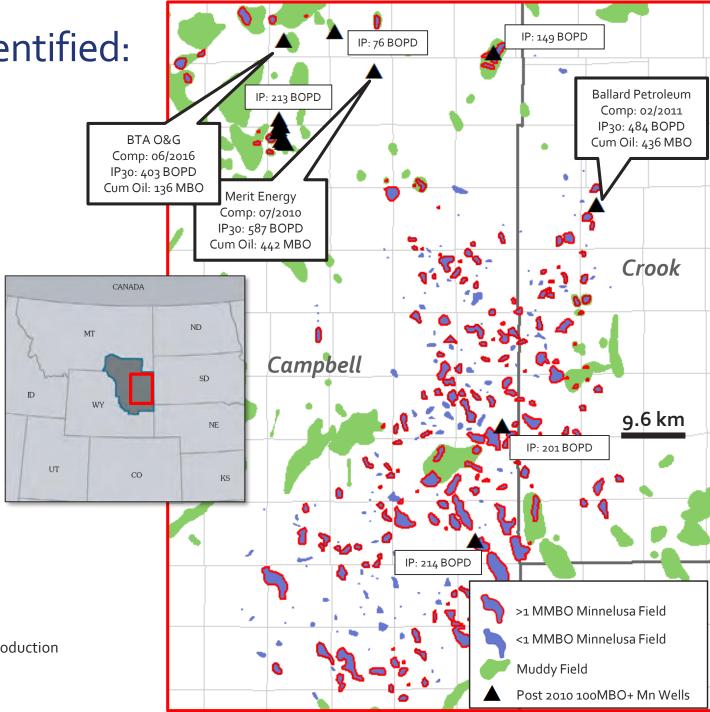
- Target depth <8,000'
- 1-3MMBO fields common
- 1,000 acres typical field
- Recent success generating interest

Conventional Prospects with Low Entry Cost


- Drill & Complete approx. US\$1.5M
- Low lease costs (<\$500/acre)

Strong well economics

- IP301 > 300 BOPD
- EUR² > 320 MBO
- 100% oil
- ROI 3 2.22
- 60% success rate using geo well control
 - Increased success utilizing 3D seismic
- 1. IP30 average daily production rate over the first 30 days of production
- 2. EUR Estimated Ultimate Recovery
- 3. ROI Return on Investment (Discounted cash flow)



Minnelusa Play



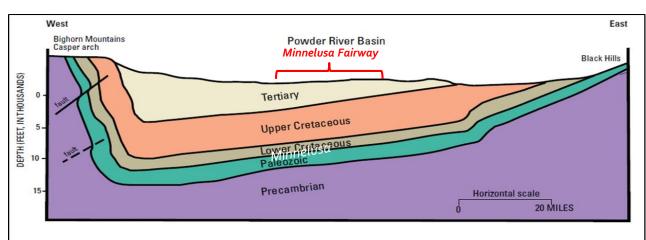
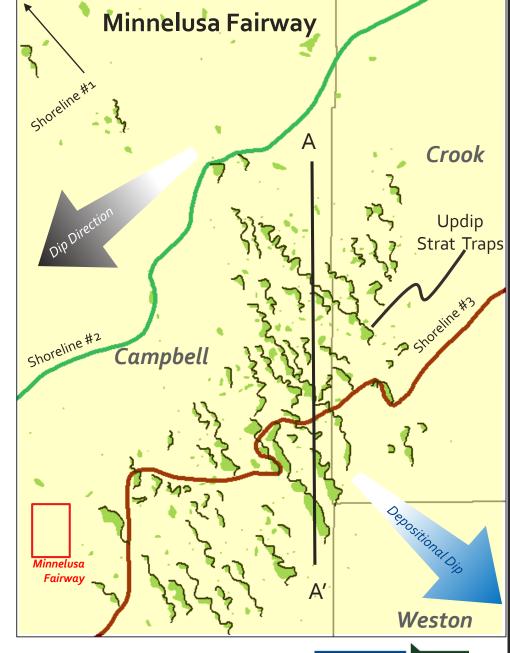
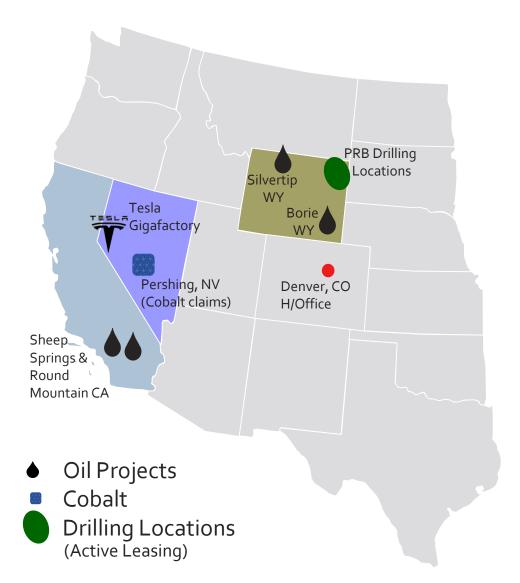


Figure 2. Generalized east-west cross section of Powder River Basin showing a west side basin axis. Black Hills monocline is shown in Cretaceous and Paleozoic rocks on east side of basin.



Project Locations







Borie Field Summary

FIELD OVERVIEW

- DJ Basin, Wyoming
- 70 barrels of oil per day (Jun-18) (17% increase in production since purchase)
- 11 operated producing wells plus 3 water EOR injection wells
- Produces from the Muddy/J-Sands
- Avg 81% NRI
- 2,850 net acres HBP
- Shallow decline
- Implemented secondary recovery (waterflood) to increase ultimate recovery

POTENTIAL

- Two (2) conventional development PUD's
- Implement enhanced oil recovery (EOR)
- Unconventional Niobrara potential





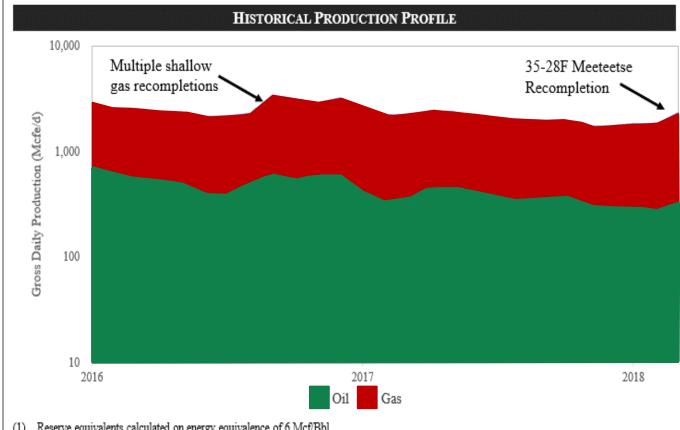
Silvertip Field Summary

FIELD OVERVIEW

- Bighorn Basin, Wyoming
- 100% WI, Operator
- 333 BOEPD gross production (Q1-18) and net sales of 235 BOEPD (Q1-18)
 - Liquids (Oil & NGL's) 45%, Natural Gas 55%
- 867,000 BOE Net 1P reserves Dec-17
- 4,400 acres (HBP)
- Multi-stacked formation Behind Pipe development potential
- Possible deep oil well development
- 3D Seismic

GAS WELL RECOMPLETION SUMMARY

- 15 gas wellbore recompletions since 2016
- Total cost US\$529k
- Gross Revenue to Apr-18 US\$1. 24M
- Net Revenue to Apr-18 US\$0.89M
- ROI 162%



(1) Reserve equivalents calculated on energy equivalence of 6 Mcf/Bbl



California Fields Summary

OVERVIEW

- 79 barrels of oil equivalent (BOE) per day (90% oil and 10% natural gas)
- 100% WI, Operator
- 11 producing wells
- Avg 83-87.5% NRI
- 480 net acres all held by production
- Low production decline rates
- Low operating cost
- Oil markets near Brent premium price
- Low lifting cost legacy asset with <5% terminal decline





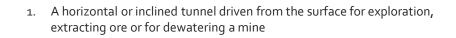
Battery Mineral Exploration

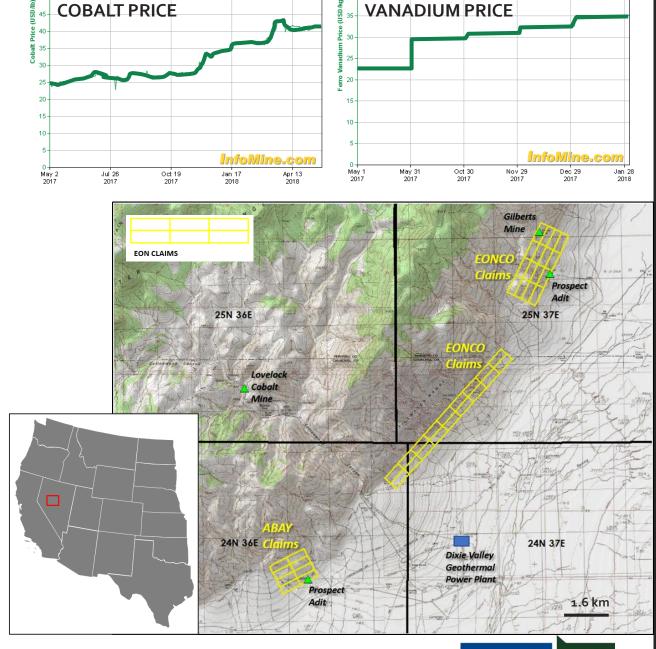
Lode Claims staked in Nevada

- 42 load claims covering an area of 840 acres including the historic Gilberts silver, gold and lead mine and numerous prospect adits ¹
- 3 miles west of the Lovelock cobalt mine which was discovered and mined in the late 1800's
- Land acquisition phase in other areas that are prospective for battery minerals eg: Cobalt and Vanadium

Energy Storage – Cobalt & Vanadium

- Battery storage is becoming a key resource in managing grid stability and promoting deeper penetration of renewable energy
- "Energy storage market could increase 12 times by 2030" Bloomberg New Energy Finance
- Global EV penetration forecast to reach ~15%+ by 2025, supported by consumer demand and supportive policy





Disclaimer

This presentation has been prepared by Eon NRG Ltd ("Eon").

This presentation does not constitute investment advice. Neither this presentation nor the information contained in it constitutes an offer, invitation, solicitation or recommendation in relation to the purchase or sale of shares in Eon NRG Ltd – ABN 66 138 145 114 (the "Company" or "Eon") - in any jurisdiction. This presentation does not take into account any person's particular investment objectives, financial resources or other relevant circumstances and the opinions and recommendations in this presentation are not intended to represent recommendations of particular investments to particular persons. All securities transactions involve risks, which include (among others) the risk of adverse or unanticipated market, financial or political developments.

The information set out in this presentation does not purport to be all inclusive or to contain all the information which its recipients may require in order to make an informed assessment of the Company. You should conduct your own investigations and perform your own analysis in order to satisfy yourself as to the accuracy and completeness of the information, statements and opinions contained in this presentation.

To the fullest extent permitted by law, the Company does not make any representation or warranty, express or implied, as to the accuracy or completeness of any information, statements, opinions, estimates, forecasts or other representations contained in this presentation. No responsibility for any errors or omissions from this presentation arising out of the negligence or otherwise is accepted.

This presentation may contain certain statements that may be deemed forward-looking statements. Forward-looking statements reflect Eon's views and assumptions with respect to future events as of the date of this presentation and are subject to a variety of unpredictable risks, uncertainties, and other unknowns that could cause actual events or results to differ materially from those anticipated in the forward-looking statements. Actual and future results and trends could differ materially form those set forth to various degrees, many which are beyond our ability to control or predict. Some of the risk and other factors that could cause results to differ materially include but are not limited to: industry conditions, including fluctuations in commodity prices; governmental regulation of the oil and gas industry, including environmental regulation; economic conditions in the US and globally; geological, technical and drilling results; predicted production and reserves estimates; operational delays or unanticipated operating event; physical, environmental and political risks; liabilities inhe rent in oil and gas exploration, development and production operations; fiscal and regulatory developments; stock market volatility; industry competition; availability of capital at favourable terms.

Given these uncertainties, no one should place undue reliance on these forward-looking statements attributable to Eon, or any of its affiliates or persons acting on its behalf. Although every effort has been made to ensure this presentations sets forth a fair and accurate view, we do not under take any obligation to update or revise any forward-looking statements, whether as a result of new information, future events or otherwise.

All references to dollars, cents or \$ in this presentation are to American currency (US\$), unless otherwise stated.

